

Gender Pay Gap reporting 2023

We have been reporting our Gender Pay results for seven years now and over this period, we are happy with the consistent progress that has been made in several areas, notably the key measures of mean hourly pay and bonus gap, which are both significantly lower than when we started to measure them.

As a business we are also pleased to see that over the same period, the number of female colleagues in the upper pay quartile has steadily increased, a reflection of the investment we have made in our I&D strategy, as well as the commitment from our colleagues right across the organisation, to make us an even more inclusive place to work.

With a long-term programme such as this, progress in some years may be slower and last year is a good example, where although our bonus gap reduced, we saw a slight increase in our pay gap. Whilst we are of course disappointed, we remain focussed on the overall picture, which shows an improving trend across all the key metrics.

Premier Foods is committed to eliminating gender pay gaps and we have a wide range of actions and initiatives in place to support this. It is however important to recognise, as we have said in the past, that progress will not be overnight, and we must continue to focus on the long-term strategy, which so far has brought us positive results.





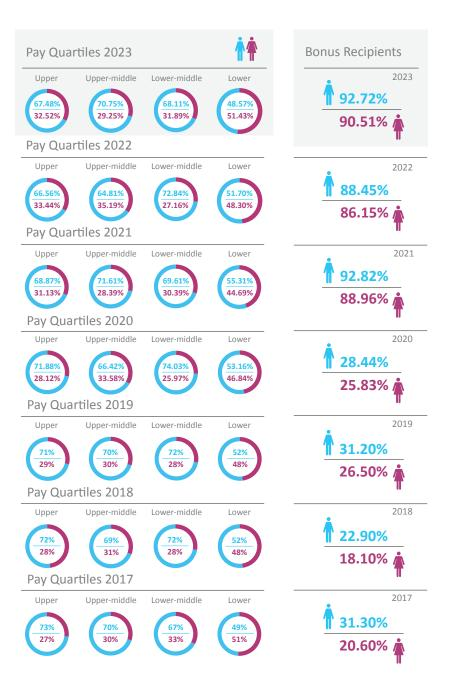
David Wilkinson Human Resources Director

Gender Pay Gap reporting 2023

PREMIER FOODS

Premier Foods Overall

	the last								
	Headcount*		2017	2018	2019	2020	2021	2022	2023
		elevant blleagues	4,011	4,014	4,182	4,074	4,314	4,258	4,044
	ne 🚺 re	ull-pay elevant olleagues	3,815	3,449	3,428	3,298	3,394	3,890	3,788
	Hourly Pay Gap								
	ge	ean ender ay gap	14.60%	11.70%	6.40%	8.37%	6.82%	5.62%	6.90%
	ge	ledian ender ay gap	9.80%	6.10%	5.15%	4.94%	5.22%	4.00%	5.27%
	Bonus Pay	Gap							
	s ge	lean ender ay gap	40.10%	34.00%	25.22%	37.81%	13.63%	40.47%	29.26%
	g	1edian ender ay gap	-15.70%	-361.89%	-5.85%	17.66%	17.05%	9.09%	0.00%

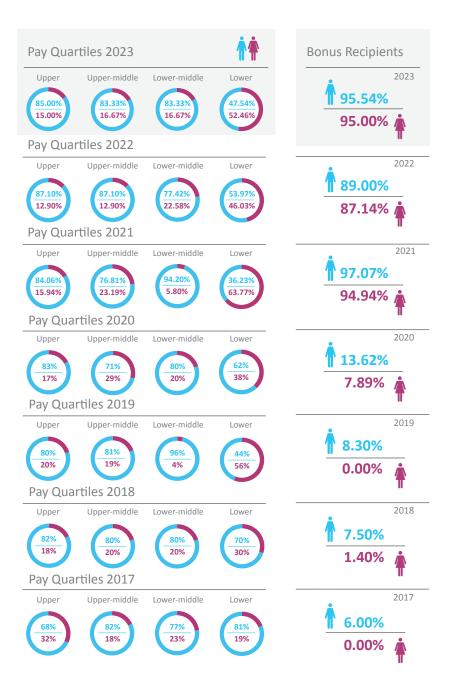


*As of 5th April.

PREMIER
FOODSGender Pay Gapreporting 2023

Knighton Foods

	Headcount*	2017	2018	2019	2020	2021	2022	2023
	Relevant colleagues	331	322	329	289	283	270	282
	Full-pay relevant colleagues	331	296	306	277	276	249	241
	Hourly Pay Gap							
	Mean gender pay gap	21.10%	12.10%	7.20%	9.95%	12.84%	13.61%	11.22%
	Median gender pay gap	2.10%	2.10%	0.00%	0.00%	1.16%	0.00%	2.26%
	Bonus Pay Gap							
	Mean gender pay gap	100%	59.56%	100%	-30.08%	23.32%	32.55%	38.35%
	Median gender pay gap	100%	-825.15%	100%	-4.60%	0.00%	0.00%	0.00%



*As of 5th April.

Premier Foods Group Ltd

	Headcount*		2017	2018	2019	2020	2021	2022	2023
	İ	Relevant colleagues	3,464	3,471	3,618	3,533	3,711	3,721	3,470
		Full-pay relevant colleagues	3,273	2,937	2,888	2,778	2,864	3,392	3,261
	Hourly Pay Gap								
		Mean gender pay gap	10.00%	10.30%	8.30%	9.13%	7.02%	6.27%	7.84%
		Median gender pay gap	12.20%	6.40%	6.40%	4.39%	7.03%	5.32%	6.97%
	Bonus P	ау Gар							
		Mean gender pay gap	14.10%	17.50%	-2.89%	24.75%	13.63%	29.63%	24.66%
		Median gender pay gap	-7.10%	-467.14%	-4.63%	47.87%	17.05%	9.09%	0.00%

Gender Pay Gap

reporting 2023

REMIER

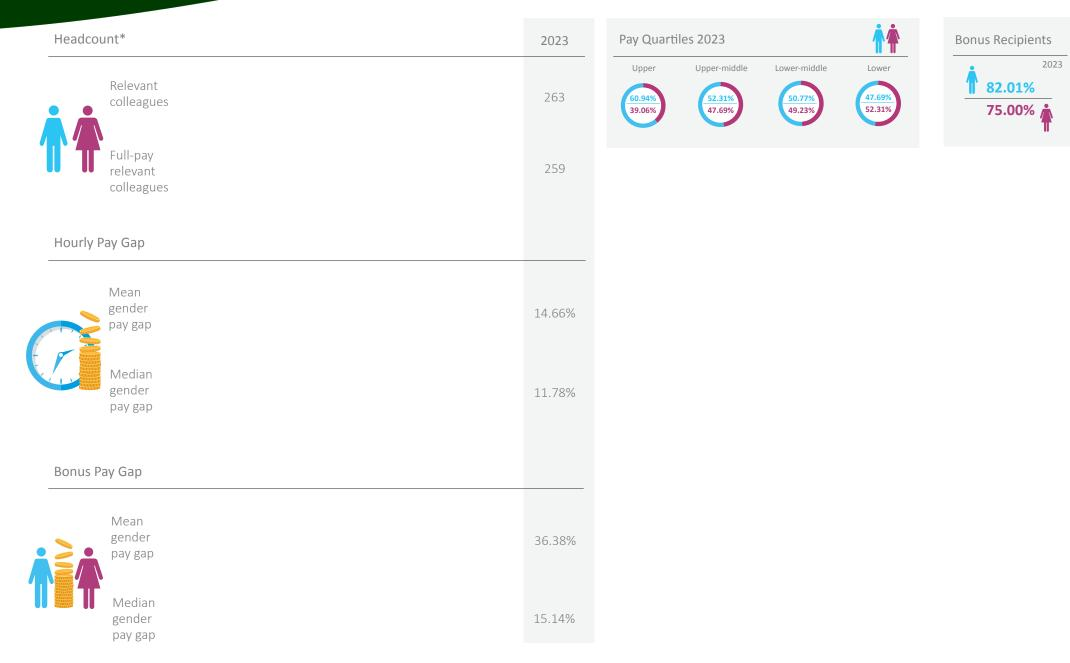


*As of 5th April.



Gender Pay Gap reporting 2023

Premier Foods Group Services



*As of 5th April. **2023 marks the first year we are reporting on Premier Foods Group Services as there are now 250+ colleagues in the entity.